

Take command of your lawn with Kubota's new Kommander zero-turn mower. Featuring everything from a full factory warranty to a smooth, comfortable ride — it's leading the charge for value-packed style and performance.

Demo one at your Kubota dealership today.

ZG124E as low as

\$144.33

per month\*

with 4-Year/300-Hour Warranty\*\*

#### WILSON TRACTOR INC.

440 WILSON ROAD, NEWBERRY, SC 29108 (803) 276-1151



\* Payments of \$144.33 per month on new ZG124E-48 is based on \$0 down, 0% A.P.R. for 36 months. 0% A.P.R. Interest is available on approved credit, if no dealer documentation preparation fee is charged. Dealer charge for document preparation shall be in accordance with state laws. Not available for rental, national accounts or governmental customers. May not be available with customer instant rebate offers. Available through Kubota Credit Corp., U.S.A., 3401 Del Amo Blvd, Torrance, CA Offer expires 05/31/2013.



# home & John Carlon Control Con









The Clinton Chronicle April 24, 2013





#### **NEW** D105

STARTING AT

- 17.5 hp (13.05 kW)\*
- Automatic transmission
- 42-in. Edge™ mower deck
- Full-length chassis frame
- 2-year or 120-hour limited warranty\*\*

#### RIGHT NOW, THE PRICE IS AS AMAZING AS THE MOWER.



warranty\*\*

- 20 hp (14.9 kW)\* V-Twin
- 42-in. Edge mower deck
- 7 MPH

- 2-year or 120-hour limited
  - 18.5 hp iTorque™ Power System (13.8 kW)\*

X300

Only \$2,999<sup>†</sup>

- 42-in. Edge mower deck
- Twin Touch<sup>™</sup> foot pedals
- 4-year, 300-hour limited warranty\*\*

**JOHNDEERE.COM** 



#### **EPTING TURF & TRACTOR, INC**

3630 HURRICANE CHURCH ROAD | CLINTON, SC 29325 | (864) 833-5337 **EPTINGTURFANDTRACTOR.COM** 

†Starting price at \$1.499 on the D105 Tractor; \$2.499 on the Z235 Mower; and \$2.999 on the Z350 Mower; and \$2.999 on the Z350 Mower; and \$2.999 on the Z350 Mower. The Company of the D105 Tractor and \$2.999 on the D105

# Scent and sight combine for a stylish home

stainless steel and glass or a warm and worn harmony of earth tones and antique furnishings, an often-overlooked element of home style is the unseen atmosphere that you breathe. Customizing a unique palette of aromatic style is no less an expression of your personal taste than the selection of wall color, furnishing and fabrics.

More importantly, if you want a home that's toxin-free, you'll want to select home fragrance options carefully, and not choose synthetic commercial options. Synthetic-based home fragrance products like conventional plug-ins, fabric deodorizers and room sprays are often associated with adverse physical reactions and increased chemical sensitivity in humans and pets.

The basic elements of safe and natural aromatic style begin with individual essential oils which are steam distilled

pression of clean-lined modernism in from roots, woods, resins, leaves, flowers, fruits and seeds. Synthetic fragrances, on the other hand, rely on highly concentrated hydrocarbon molecules that are synthesized from non-re-

To get started, try the following essential oils for their note classifications: \* Middle note essential oils include

rose, jasmine, neroli, balsam fir, pine. \* Top note essential oils include lemon, grapefruit, lavender, eucalyptus,

peppermint Base note essential oils include sandalwood, patchouli, vetiver, cedar-

\* Sleek and modern style: Middle note: four drops neroli; top note: six drops eucalyptus; base note: two drops

\* Earthy and natural style: Middle note: Five drops balsam fir; top note: five drops grapefruit; base note: two drops

\* Light and airy style: Middle note: eight drops pine; top note: two drops peppermint; base note: two drops cedar-

\* Passion and mystery style: Middle note: three drops jasmine; top note: four drops lemon; base note: five drops

Fabric freshening mist

Use this simple, natural option (rather than a chemical cover-up spray) to deodorize your home:

Ingredients:

4 ounces water

24 drops essential oil blend Directions:

Combine water and oils in a small spray bottle. Shake vigorously and lightly mist curtains and upholstered fur-

Candle lamp diffusion

Use a candle lamp diffuser - with an unscented, paraffin-free tea light candle

· to suit your individual decor. This is a much less toxic option than synthetically scented candles.

Ingredients:

1/4 cup water

10 to 12 drops essential oil blend Directions:

Place water in bowl of diffuser lamp. Add oil. Light candle and warm the liquid to release the aroma. Note: Extinguish candle before bowl burns dry.

Dried botanical diffusion

Create a more complete, natural and toxic-free signature home style by considering the importance of aroma in your home environment. The process of enhancing your home with a one-of-a-kind scent is no less important than selecting the furnishings in your rooms or the finish on your walls and woodwork. Pure essential oils are the natural building blocks of your personal aromatic style and a safer, more unique alternative to products containing chemical fragrance.



# Pool safety measures for a safer summer

(ARA) - Enjoy the pleasures of home pool ownership and ensure a safer summer for your family by employing a few safety measures around your pool.

One way to do this is to integrate Safer 3, an initiative of the Swim for Life Foundation, which calls for "Safer Water, Safer Kids and Safer Response."

Swim lessons and supervision lead to safer kids. Having family members take classes in CPR and implementing measures like keeping a portable phone by the pool can help you make a safer response. To ensure safer water, install layers of protection between the home and the pool.

Parents watch their children, especially during the toddler stages, but it's impossible to watch them every second of every day. There are times when a parent is distracted by cooking, doing laundry, checking email, showering or other activities. Many caregivers turn TV or a video on inside the house, and ensure children are watching. But kids get easily distracted, and water draws them like a magnet.

Water safety experts say that safer water is achieved by having layers of protection in place between your home and pool, to buy the time to re-establish contact after a momentary distraction. Studies in areas where isolation fencing is mandatory, such as Western Aus-



saves lives. Isolation fencing separates the pool from the home, either surrounding the pool or enclosing all doors leading from the home, to prevent children who get out the door from traveling beyond the patio. For above-ground pools, a smaller fence and gate surrounding the steps or ladder can prevent ground movement, children swinging on

"If a child gains unauthorized access to a pool and drowns, it's a terrible tragedy," says D&D Technologies' Sentralia, have proven that isolation fencing ior Vice President Jim Paterson. "It can with self-closing, self-latching gates also be a liability issue when the injured release can be mounted at the code-re-

party is a visitor. You can improve the quired height, typically 54 or 60 inches safety and security of your pool or spa above the ground. Consult your building with isolation fencing with self-closing, department for local regulations. self-latching gate hardware.

"D&D's MagnaLatch is the No. 1 selling child safety gate latch in the world," Paterson adds. "Unlike common gravity utilize several layers of protection so latches, MagnaLatch has a built-in key they can experience the pleasures of lock, eliminating the need for a separate swimming pools and feel an added depadlock. It won't jam, is self-latching and gree of assurance that their children, vertically and horizontally adjustable. Our gate hardware is formed of superstrong engineering polymers with stainless steel components, so it won't rust ever, and it carries a limited lifetime warranty. With TruClose hinges, no external closing spring is required, and the trapment prevention devices are used. homeowner can easily adjust hinge tension after installation with a screwdriver."

Paterson notes that rust-free gate hardware is now available under the the pool, to maintain eye-to-eye contact Stanley or National Hardware brand at all times. through select stores or online at www.lowes.com, and through other hardware retailers or fencing profes- the pool area. sionals. The hinges and latches are simcorrect gate misalignment caused by your pool," Paterson says. gates or other factors.

to be self-closing and self-latching, and Kit call (800) 716-0888, ext. 292, or to open away from the pool. D&D has email info@ddtechusa.com. two lockable MagnaLatch styles so the

Pool safety advocacy groups like the National Drowning Prevention Alliance (NDPA) recommend that homeowners grandchildren and visitors will be safe.

The dangers of suction drain entrapment are also significant, and anti-entrapment drain covers should be in place. Pool professionals should be consulted to ensure the correct suction en-

Both the Safer 3 and the NDPA recommend that a "water watcher" be designated for safety when children are in

Toys or floating chlorine dispensers that look like toys should never be left in

"With isolation fencing and the Safer ple to install and most models offer 3 in place, your family can look forward vertical and horizontal adjustment to to years of relaxation and enjoyment of

For more information, www.ddtechglobal.com Pool barrier codes require pool gates www.ndpa.org. For a free Pool Safety

# Tips to prevent insects and termites from attacking

mites, known as "silent destroyers" because of their ability to quickly and Henriksen, Vice President of Public Afquietly cause serious property damage. As the temperature increases, so does the potential for termite swarms and infestations by other insects seeking to chew up your home and its value.

In fact, according to the National Pest mites cause more than \$5 billion in propcountry. What's worse is that damage caused by these wood-destroying insects is typically not covered by homeowners' insurance policies.

"No matter where you live, wood destroying insects pose serious property risks and can seriously compromise the structural stability of a home. Homeowners need to regularly inspect their plants cut back from the house.

(StatePoint) This spring and summer, homes, as these hungry pests typically your home could be under attack by ter- remain hidden until damage to your house becomes visible," says Missy fairs for the NPMA.

> The key to preventing pests from attacking your home is to eliminate their access to food, water and shelter:

- \* Carefully inspect the perimeter of your home for rotting wood, mud tubes Management Association (NPMA), ter- or a visible termite presence. Be vigilant!
- \* Eliminate any sources of moisture erty damage each year all across the or standing water, as water attracts termites and other insects.
  - \* Divert water away from your property through properly-functioning downspouts, gutters and splash blocks.
  - \* Seal cracks and small openings along your house's foundation, and quently. screen windows and doors.
  - \* Keep tree branches and other



- \* Keep kitchens clean by wiping counters and emptying the garbage fre-
- \* Keep all food containers sealed and avoid leaving pet food dishes out for long periods of time.

- \* Keep trash containers clean and sealed, both indoors and outdoors.
- \* Do not stack firewood or lumber near your home, and inspect it carefully before bringing it indoors.
- \* If your home is newly constructed, remove old form boards and grade stakes left behind.
- \* If you see signs of an insect or termite infestation, contact a licensed pest professional promptly to treat it.

For more tips on seasonal pests, visit www.PestWorld.org, where you also can use the site's "Find a Pro" zip code locator if you have a problem that needs professional help.

"Remember, a termite colony can chew 24 hours a day, seven days a week, so if you see signs of a problem move quickly to contact a pest professional to eliminate it," urges Henriksen.

By Vic MacDonald

For Home & Garden 2013

Brilliant bursts of colored flowers and the relaxing summertime cookout have their "roots" in the work of Clinton High School students and teachers.

The Agriculture Education classes are selling plants from the school's greenhouse, dedicated last spring. The shop class at CHS has built 6-foot picnic tables, selling the backyard fixture for \$125.

With classes winding down for the summer, the picnic tables might have to be an "on-order" item. But it's never too early to start planning for next spring and summer's "backyard make-

"There is nothing like having a picnic on a bright sunny day. What better way to enjoy a meal outdoors, than to have your very own picnic table?" says a promotion on the CHS website. "Are you looking for a durable picnic table to outshare dinner on those warm spring evenings? If so, you are in luck."

Contact Todd Frazier at Clinton High - 833-1962 or ktfrazier@laurens56.k12.sc.us - for more information.

Meanwhile, the agriculture students will continue doing their part to make Clinton and the surrounding area explode in spring and summer colors.

They are selling plants from 9 a.m. to 3 p.m. each day this week, and on Saturday, April 27.

Several plant and flower varieties offered by the CHS greenhouse have sold out, according to Annette Vaughan, Clinton High School Agriculture Education instructor.

This week, the ag students have yet

Impatiens, Salvia splendens,

Bedding Plants

Wandering Jew, \$10 hanging bas-

Zonal Geranium, \$12 hanging bas-

Petunia Spreading, \$14 for flats of

Gardeners; Hospice and benefits

Gardeners; Inton students

Gardeners; Hospice ag students

Grand CHS ag students March at Clinton High School.



doors," Vaughan said as the students were rewarded with a visit by an ice cream truck for their work at Hospice of Lau rens County.

This Saturday's plant sale at the CHS greenhouse will be from 9 a.m. to noon. The revised list of bedding plants, vegetables and erbs for sale is:



Home & Garden • The Clinton Chronicle April 24, 2013

Home & Garden • The Clinton Chronicle April 24, 2013

# Bricks build houses; also hope for Hospice

By Vic MacDonald

For Home & Garden 2013

Bricks build. Their purpose is to set the foundation under houses and to provide the outside shell for buildinas.

Drive by construction sites, and you can see brick-layers working to set the foundation, and sometimes making permanent signage for businesses.

Bricks built Hospice House, a patient care and family-friendly wing of Hospice of Laurens County. The facility in Clinton has provided end-of-life services for a quarter century.

The Hospice House Gardens, tucked tightly to the side of the building across from PC's Bailey Memorial Stadium, is a place where families of hospice patients can go for meditation. When Hospice has vespers in its chapel, the garden shines right outside the window.

"In our minds," Hospice of Laurens County Chaplain Dan Compton said, "that belongs to the community."

A landscaping and maintenance company keeps the garden, and the Laurens as possible. County Master Gardeners have provided advice about its development. Agriculture education students from Clinton High recently performed the "many-hands" tasks that prepared the garden for spring.

Young people come there to take prom pictures. The garden has been the setting for four weddings and receptions, all for Hospice-associated families. "It has been used for multiple purposes, but mostly it is a meditation garden," Compton said.

In addition to a swing, fish pond and planting areas - "it's just about to break out in full bloom," Compton said - a brick pathway flows through Hospice House

Along this pathway, families pay hom- at Bailey Memorial Stadium. age to their loved ones and the caregivers who made their relatives' end-of-life experiences as comfortable

The Pathway of Remembrance donate-a-brick project is an on-going effort of Hospice of Laurens County. Compton said it is not "a campaign" but, rather, a continually offered way for people to pay tribute to anyone.

8-inch brick is inscribed and placed along the pathway. Compton said 140of being laid along the pathway.

Compton tells a story related to giving opportunities for Hospice of Laurens dent in the life of our Lord Jesus," County in a meditation entitled "Treasures in Heaven" on the Hospice web-

Two benefits for Hospice are upcoming: May 19, 10th annual butterfly release program at Thornwell Home of adjoining counties beginning and ending House Gardens.

The bricks used in Pathway of Remembrance are the same bricks that built Hospice House. The bricks are inscribed by a Laurens County business, Wilson's Monuments. "They are a wellknown and well-established local business," Compton said.

Next to its fish pond Hospice House Garden has a plaque that details its primary donor and other benefactors. For a gift of \$250 or more, a 4-inch by Brochures about the brick pathway project are available inside Hospice of Laurens County, and more information is 150 bricks are in place or in the process available by contacting Compton, 833-

> "Today I am thinking about an inci-Compton writes in his "Treasures from Heaven" meditation. "Remember? 'The Widow's Mite'? And I am recalling another biblical phrase. 'To whom much is given, much is required.' Think about it."

That "thinking about it" can be done Children, and August 24 Flight of the in the cool of a fall morning and at the Dove bicycle ride through Laurens and setting of a summer sun in Hospice



Remembering loved ones and caregivers. The Pathway of Remembrance in Hospice House Garden is a remembrance project for loved ones, their caregivers and special times. "In our minds, (the garden) belongs to the community," said Dan Compton, chaplain, Hospice of Laurens County. - Photo by Vic MacDonald





The Most Respected Name in Termite and Pest Control.

- Residential & Commercial Pest Control • Terminix Termite Baiting System
- Mosquito Management Fire Ant Control
- Moisture Control and Home Repairs

864-984-7771 www.TrustTerminix.com

# This laundry tip will help you have lower bills

(ARA) - If you do your own laundry, pay for detergent, or simply like clean clothes, here is a quick quiz. What is the most important factor in removing stains?

- a. Amount of detergent.
- b. Water temperature.
- c. Water softness.

If you said, "c, water softness," congratulations. You know your laundry, and perhaps your water. Reduction of water hardness was up to 100 times more effective at stain removal than increasing detergent dose or washing with hotter water, according to a March 2011 study by Scientific Services S/D on behalf of the Water Quality Research Foundation.

Everyone has seen ads touting the cleaning power of this or that detergent, but many don't realize the dissolved mineral count in their water has a much greater effect. Water with a high mineral count, particularly calcium and magnesium, is called "hard," and is prevalent in most of the United States. "Soft" water has a lower mineral count.

"The study shows that if you soften your water, you can use half the detergent and switch from hot to cold water and still get better stain removal," says Pauli Undesser, director of regulatory and technical affairs at the Water Quality Association. "In other words, softened water gives you cleaner laundry while saving you money and reducing your carbon footprint.

The study examined water treated by salt-regenerated water softeners, the most popular and effective water softening systems available. Undesser says the Water Quality Association considers magnetic water treatment devices to be anti-scaling devices rather than water softeners because they do not remove hard minerals as water softeners do.

The study quantifies what hotels and other high-volume launderers have known for years - reducing minerals with a water softening system creates more lather while leaving fabrics visibly cleaner and softer to the touch. Softened water also requires less detergent, meaning fewer toxic chemicals for the environment. From a budgeting perspective, using less detergent and en- effect in the kitchen as was observed in covered yet another benefit: Softened

ergy can add up to real savings, not only for hotels, but for families and individu-

The study adds more data to a laundry list of benefits for softened water. Another 2011 study conducted for the Water Quality Research Foundation assessed the impact of water hardness on automatic dishwashers, finding a similar

the laundry room.

Softening water was up to 12 times more effective at cleaning dishes than increasing detergent dose. "Put another way, you can achieve a 70 percent savings in detergent and still maintain the same soil removal from your dishes and glasses," Undesser says.

The dishwashing study may have un-

water appears to help dishes dry better in air - a practice that saves more energy and money when compared to drying with heat in a dishwasher. More research needs to be done to measure the savings and environmental impact.

These studies follow a 2010 study that showed water softeners can save significant amounts of money and energy. Conducted by the Battelle Memorial Institute, the study found hard water can make water heaters lose up to 48 percent of their energy efficiency. It also found hard water rapidly leads to clogged showerheads.

The U.S. Geological Survey has calculated that more than 85 percent of U.S. groundwater is hard. Many municipal water systems treat hard water, but consumers may want to have their water tested at home to determine if softening's benefits makes sense for them.

Do-it-yourself water testing kits are available at most hardware stores, or you can have a water treatment professional do the testing. The Water Quality Association has a web page enabling searches by company name, state or zip code. For more information on water softening, see water-softening.org.



Support the businesses that brought you Home & Garden 2013 in The Clinton Chronicle

### Rethink-refinish-redecorate hardwood floors

(ARA) - Don't look down on your hardwood floors just because they're old and you want a new look underfoot. Your existing hardwoods can be the foundation, literally, of a fresh new decorating scheme anywhere in your home. In addition to saving time and money, you're also sparing Mother Earth when you don't choke landfills with wood that's still perfectly good and usable.

"Hardwood floors are so naturally durable and wear-resistant they can go on looking beautiful for years," says Linda Jovanovich of the American Hardwood Information Center. "But when you're ready for a 'fresh' look, remember that there's a new decorative role for that 'old' hardwood flooring." American Hardwoods, treasured for generations top interior designers agree.

In Redondo Beach, Calif., designer Jackie Balint has customized old wood floors with floral patterns hand-painted to match the homeowner's favorite plates. In Lexington, Ky., kitchen designer Laura Dalzell used contrasting stain colors to create checkerboards and borders on traditional hardwood floors. New York designer John Buscarello swears by faux-painted finishes like checkerboards and pretend parquet. And Arizona designer Karen Wirrig uses a unique glazing process that wins a floor prize for special effects.

To revitalize old oak floors in a client's California home, Wirrig worked with a master cabinet contractor who repurposed his custom cabinet-glazing techniques from furniture to the floors.

"I have to admit I was skeptical," Wirrig says. But when the glaze was applied over the sanded and stained floor, the grain was enhanced and the "old" floors looked seamless. "The individual planks receded visually, giving the floor a much more continuous look," she reports. "It's a rich and elegantly rustic look, just what the homeowner had in mind."

Manhattan designer Buscarello believes in bypassing the demolition crew in favor of a decorative painter. For him, it's all about cherishing the old wood and the patina it develops over time.

"Designers really covet old floors," Buscarello. "Old wood is different; it has a beauty that's hard to replicate. Unless it's really too worn to refinish - and that rarely happens - there's no point in tearing out an old floor."

Buscarello likes to refresh old floors instead, sometimes with just a gentle



cleaning process called "screening" that merely lifts the dirt and old wax from the surface of the wood. It doesn't change the color of the wood itself, which can then be re-waxed or polyurethaned to look like new.

When he wants a more dramatic transformation, Buscarello calls for painted designs - classic floor treatments that "will never go out of fashion," he says - not only in casual country-style rooms but also in sophisticated contemporary settings.

Like the time his work crew pulled up 20-year-old linoleum in a Manhattan apartment foyer, revealing splendid hardwood flooring underneath. Buscarello had a decorative artist paint a crisp black-and-white checkerboard on the floor, instantly brightening the entry, delighting the homeowner and leaving enough in the budget for extra decorating projects.

Even Park Avenue-posh clients appreciate the classic good looks (and budget-loving price tag) of faux-painted floors. Buscarello made a grand Park Avenue apartment "even grander" with faux painting on the half-century-old floors - a pattern that looks like warm Old World parquet running diagonally throughout all the elegant upfront rooms. "Everyone has a budget," the designer points out. "You can save thousands by refurbishing existing

sets out to renew a worn wood floor.
Over the top and ultra-bold, Henault loves pattern on wood floors, a message visitors got twice-over at the most recent Kips Bay Decorator Show House in Manhattan.

Henault floored adjoining sitting

Henault floored adjoining sitting rooms - "His 'n Hers" - with intricate entwined patterns lifted from an adjacent carpet and stencil-painted on the maple floors. "His" was darker and touched with ebony; "Hers," the reverse, painted in milky white and lavender to match the walls. "Every surface is an opportunity to do something dramatic," the designer believes. "Especially a hardwood floor."

Design pros across the U.S. agree. Don't show your hardwood floor the door. Simply refresh, renew and redecorate to make hardwood floors look new and stylish again.

For DIY tips about painting on hardwood floors, and other decorating tips and suggestions, visit www.Hardwood-Info.com, the American Hardwood Information Center.




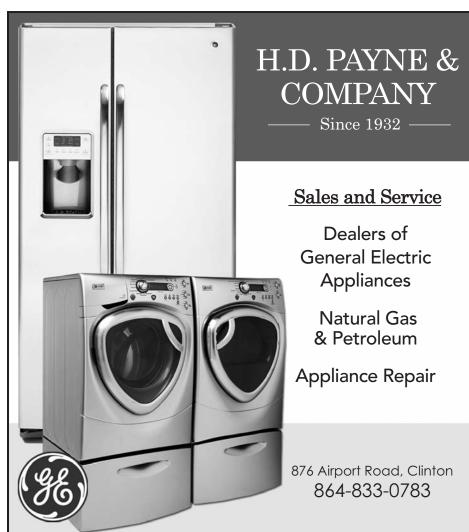
# LGB Septic And Backhoe Service

**CALL 981-1849 TODAY** 

BOBCAT WORK • CLEARING DRIVEWAYS • WATER LINES • HAULING

FREE ESTIMATES • 15 Years Experience







#### "Greening Up" Clinton

Thornwell Home for Children is doing its part to make Clinton a greener place to live. On March 23 and 30, the residential care facility for at-risk youths sold the "wares" from its greenhouse to area gardeners as a fund-raiser. Heavy springtime rain on March 23 dampens the sales event, but the weather March 30 was much better - Thornwell youths and staff even hosed off the winter grime from vehicles during a benefit car wash. The annual plant sale made available 5,000 seedlings of nearly 50 varieties or organic and generic vegetables using the existing greenhouse at Thornwell. The idea for a benefit plant sale was spearheaded by Dr. Robert Gallagher, an independent agricultural consultant. Thornwell also is nurturing a program of cottage-based garden sites for the young people living there to raise some of their own food. A plant-sale announcement said, "The Thornwell children have loved getting their 'hands dirty' planting and cultivating the plants and learning about greener living. The whole process has been an amazing educational opportunity for the cottage families in home-based vegetable production."

- Photos by Vic MacDonald



Home & Garden • The Clinton Chronicle April 24, 2013

Home & Garden • The Clinton Chronicle April 24, 2013

5



#### Electric cooperatives magazine advices insulating for efficiency

The "spring and summer travel guide" in South Carolina Living magazine includes in addition to sights and sounds of says. spring and early summer around the state, some practical advice about home

Laurens Electric Cooperative is part of the magazine's "Power for Life" articles, and its Co-op Connection section provides interesting news from electric utilities that are part of The Electric Cooperatives of South Carolina.

Laurens Electric Co-op's section says that Laurens 55 High School juniors Kevin Dean and Melody Wright are delegates to the 2013 Washington Youth Tour. Dean and Wright will be among more than 1,400 students visiting legislators and seeing the historic sights of the nation's

6

Also, Laurens Co-op member and Whitmire Community School teacher Kim Neal will be a chaperone, the publication

The April issue also has advice for preventing hazards from trees and includes a gardening article entitled "Pest alert: Rose rosette virus" (SC Gardener by S. Cory Tanner, Clemson Extension, Greenville

In its Energy Q&A section, author Jim Dulley provides practical advice about insulating the cracks and gaps in a house to improve energy efficiency.

The article says homeowners should seal cracks around recessed canister lights so air flow is reduced, and look at the rim joint for heat loss in a house's

Check for air leakage spots, the article

At lumber-meets-foundation points; At outlet and switch boxes, especially

along outside walls; At holes put in place for fans and light fixtures installations; and

At molding for doors and windows

Checking the depth of blown-in insulation is a tip provides in the article. Attic vents create wind, and that can blow the insulation into high and low points. Also, blown-in insulation settles, so it might not be the correct depth for maximum energy

Use a urethane foam spray can to put expanding foam into outlets and switches after removing the faceplate. Of course, cut the power to outlets by shutting off the

Improve the seal by adding foam draft 739-3041.)

sealers behind faceplates.

Replace older canister-style ceiling lights with newer models, which have

Check ceiling fans; those installed after the house's construction might need caulking around the hole for the wiring and coverage with more insulation.

Fiberglass wall insulation batts can be cut into short lengths that can be used to insulate the area where the sill plate connects with the rim joist, the article advises.

Using a can of urethane foam insulation can provide additional air leakage in the area between the sill plate and the foundation wall.

(Questions can be sent to Energy Q&A at South Carolina Living, 808 Knox Abbott Dr., Cayce, SC 29033; , or by fax, 803-

## Extending your home's living space outdoors

(StatePoint) It doesn't matter if your backyard is a tiny patch of grass or an expansive green lawn. You can extend your home's living spaces by creating an inviting outdoor room for relaxing, dining, entertaining and even cooking.

Outdoor living rooms are a booming trend in home design, representing a creative way to expand your home's living areas. And they add value to your home, with homebuyers ranking such outdoor spaces fifth on their top ten list of must-have home features, according to an annual survey by Avid Ratings Co.

These days it's no longer about a simple picnic table on a patio or deck. There are many ways to create the right ambience — from cozy seating areas to outdoor fireplaces to full outdoor kitchens.

\* Perfect Lighting: Affordable outdoor lights can do more than just illuminate pathways and steps for safety. Get creative with up-lighting at the base of trees, plants or structures to provide a dramatic glow. Or opt for warm portable lights that enhance your space's mood.

On the Floor: Between tiles, wood

are a myriad of flooring choices for your home's interior. The same is now true outdoors. Decks and patios come in all shapes, sizes, and surfaces. Depending on your surrounding environment, everything from slate tiles to

wood planks can do the trick. But even

something as simple as an outdoor rug

paneling, carpeting and area rugs, there

can define your outdoor room. \* Around the Fireplace: What better way to bring people together outdoors than a warm, crackling fireplace?

Choose one with stainless steel construction, built to handle the rigors of the elements. Different fireplaces offer different features, such as the Merit Plus which sports a traditional design, or the Oasis LS0-43 which boasts one of the largest viewing areas to watch those flames. You even can opt for the convenience of gas models, such as the Lennox Elite Series, which is ventless

and requires no chimney. A hearth easily serves as a centerpiece around which to arrange outdoor

furniture. Its radiant heat also allows you to continue enjoying your space during cooler months

\* Outdoor Kitchens: Kitchens aren't just for indoors. Many upscale appliances are available for outdoor installation. While barbecue grills are fine by themselves, gas-powered stoves, outdoor rotisseries, burners and granite countertops also help homeowners get in touch with their inner and outdoor

"By extending your home's living spaces to the great outdoors with comfy seating and an outdoor fireplace or kitchen, you can give your friends and family more space to enjoy while increasing your house's resale value," says Robert Dischner, director of marketing for Lennox Hearth Products.

For more information on outdoor enhancements. www.lennox.com.

Regardless of the direction you choose, you have the option of starting small and adding elements over time. A cozy seating area can grow into an open-air kitchen and living room.

**Landscape Design** 

**Services Available** 

Landscape, Design, Consultation

and Lawn Maintenance Services

We have 9 greenhouses filled

with our areas climate in mind.

Our vegetable and bedding

plants in the flats are grown on

site, not shipped in. They are grown and hardened off in

climate controlled areenhouses.





#### VISIT OUR SHOWROOM ON SPRINGDALE DRIVE

We carry major name brand all gas appliances.



Standard & Tankless Water Heaters

Whirlpool Ranges

Whirlpool Washer/Dryers Infrared & Blue

Flame Heaters

Natural Gas Logs

1643 Springale Drive PO Drawer 511 Clinton, SC 29325-0551

833-1862 800-221-8109

Wicker's Greenhouse & Nursery



#### **Our Product Line Includes:**

• Fruit Trees

• Shade Trees

• Ornamental Shrubs

• Long Needle Pine Straw

Mushroom Compost

Fafard Potting Soil

Geraniums

Ferns Bouganvillas

• Vegetable Plants • Camelias Bedding Plants Natural Gas Grills

 Foliage Baskets
 Fafard Cow Compost • Blooming Baskets • Osmocote Fertilizer Azaleas

 Mandevillas • Tropical Hibiscus

#### **Custom Planting:**

We will CUSTOM PLANT Container Gardens!

with loving care, by us, to be

24385 US Highway 76, Newberry SC

803-276-0697 | 803-321-8311



(Located halfway between Joanna and Newberry)



Home & Garden • The Clinton Chronicle April 24, 2013

Home & Garden • The Clinton Chronicle April 24, 2013

www.cnnga.com

**15** 

# Mowing tips to keep lawn looking good

(ARA) - Every homeowner dreams of that perfect lawn, but the fact is maintaining a green and lush carpet of grass takes some work. One of the easiest ways to keep up the appearance of your lawn is to mow it in a way that promotes optimal lawn health.

In fact, mowing frequently is one of the best ways to maintain the health of your lawn according to the U.S. Natural Resources Conservation Service. Ideally, you should own a mower that allows you to mow frequently and

If you have a smaller yard, a walking mower may do the trick, especially if you can get the job done in a half hour or less. If you measure your lawn in acres, as opposed to square feet, a riding mower is probably more appropriate. But most people have a lawn that fits somewhere in between, in which case, there's another option.

Cross mowers are smaller riding mowers that are designed for yards up to one acre. With a compact design, these mowers offer increased maneuverability, as well as easy storage. Among the companies offering cross mowers is Weed Eater, which features a SmartCut model.

Whether now is the time to rightsize your mower or not, here are some other mowing tips to keep your lawn looking good all year:

\* Keep your blade sharp. A dull blade can damage your grass, hampering healthy and even growth. Mower blades should typically be sharpened once at the beginning of spring and once in the summer. Examining your grass after you mow can help determine whether your blade is producing a clean and even cut.

\* Spread clippings evenly throughout your yard. Grass clippings are your best form of fertilizer - and they're free. Throughout the year, your clippings will provide the equivalent of one or two applications of fertilizer, according to the Natural Resources Conservation

If your mower discharges clippings to the side, mow the outer edge so clippings are thrown toward the middle of



your yard, and as you move toward the center, change your direction so they are thrown outward. Sweeping any clippings that ended up on your driveway or sidewalks back onto the lawn both promotes the health of your lawn and prevents them from entering local waterways - grass clippings can contribute to toxic levels of phosphorus in lakes and rivers.

\* Don't mow in the same direction every time. Mowing in different directions will prevent your grass from becoming matted down and instead keep it growing upward, where it can receive the most sunlight.

\* Cut your grass between 2 and 3 inches. Keeping it longer than 2 inches can help prevent weeds from receiving the necessary sunlight to take hold. It also can prevent scorching during warm and dry weather. For optimal growth and regeneration, never remove more than one third of your lawn's length during one mowing ses-

\* Mow only when your grass is dry. Mowing when your yard is wet can cause your mower to leave tracks. It can also cause your discarded clippings to clump together, providing an ideal breeding ground for bacteria that can cause disease in your grass.



- ✓ New Inventory
- √ 1/3 More Space
- ✓ Larger Sales Staff



#### **VISIT OUR NEW PAINT DEPARTMENT!**

Buy one, get one





We have always stood out from the rest in product and customer service. We are here for you with great advice and how-to suggestions!











200 E CAROLINA AVENUE, CLINTON 864-833-6779

Above: Clinton High School ag class at Hospice of Laurens County. Left: a garden scene at Hospice of Laurens County.



Lawn Renewal and Renovation Tips to Create a Perfect Lawn this Season Gardening expert Melinda Myers shares simple steps for invigorating

The extreme heat and drought of 2012 was hard on lawns and gardens. "Many gardeners are facing a blank slate of bare soil, masses of dead patches that were once lawn or a bit of grass interspersed in a sea of weeds," says gardening expert Melinda Myers.

Myers recommends following these steps to improve lawns this season.

Start this spring to renovate or improve your weather-worn lawn. Remember that water is critical to get newly seeded and sodded lawns to survive. So be prepared to help nature along with the recovery effort.

Evaluate the damage. Then use the check list below to find the best course roots. of action to aid the ailing lawn.

If the lawn is more than 60 percent weeds or bare soil, it's probably time to start over. Use this opportunity to create a great foundation for growing a healthy lawn. Kill off the existing vegetation, add several inches of organic matter such as compost or peat moss and a low nitrogen slow release fertilizer into the top 6 to 8 inches of soil, and rake smooth.

Select more drought tolerant grasses like rhizomatous (turf-type) tall fescues, buffalo grass, and Habiturf® native lawn mix. Make sure the grass is suited to the climate and plant according to the label. Then sow the seeds, lightly rake and mulch or lay sod. Water often enough to keep the soil moist until the seeds sprout or the sod roots into the soil below. Then water thoroughly when the top few inches of soil are crumbly, but slightly moist to encourage deep

lawns with a low nitrogen slow release ment. These machines slice through fertilizer like Milorganite. It won't harm the soil and drop the grass seed in stressed lawns, young seedlings or place, increasing the seed-to-soil con-

newly laid sod. It will encourage slow

fertilized in April and again in early

June. In the north fertilize around Me-

morial Day. And if 2013 turns into an-

Mow high to encourage deeply

Sprinkle the mix over the soil surface.

Do a bit more soil preparation when

renovating larger dead areas in the

lawn. Remove or kill any weeds that

inches of compost, peat moss or other

organic matter into the top six inches of

Overseed thin and sparse lawn.

First, core aerate the lawn to improve

soil conditions and increase seed-to-

soil contact. Spread grass seed over

the aerated lawn and water as

lawn.

steady growth. Southern lawns can be tion. Core aerate lawns that have more than one half an inch of thatch, those growing in compacted soils, or before other hot dry summer, it won't burn the overseeding. By removing plugs of soil you break through the thatch and create channels for water and fertilizer to reach the grass roots.

tact which is needed for good germina-

"South Carolina Living" magazine advises: Properly installed shades are one of

the easiest ways to improve the energy efficiency of windows. Lower them during

summer to keep your home

cooler. In winter, raise shades

during the day and lower

them at night on south-facing

windows. Dual shades, with

reflective white coating on

one side and a heat-absorb-

ing dark color on the other,

can be reversed with the sea-

sons and save even more en-

ergy. - Source: US

Department of Energy, learn

more at energysavers.gov

rooted grass that is more drought tolerant and pest resistant. And mow often, Spot treat weeds on lawns that need removing only a third of the total height. minimal repair. Wait at least until fall to Be sure to leave these short clippings treat new and overseeded lawns. Spot on the lawn. They return moisture, nutreating minimizes the use of chemicals trients, and organic matter to the soil. and reduces the stress on already Repair small dead and bare patches stressed lawns. As always read and folas needed. Use a lawn patch kit, grass low label directions carefully.

Proper maintenance and a bit of coseed and mulch. For small spots, loosen the soil surface, sprinkle grass operation from nature will help transform seed and lightly rake. Or mix a handful a lawn from an eyesore to an asset in of grass seed in a bucket of topsoil. the landscape.

Gardening expert, TV/radio host, author & columnist Melinda Myers has more than 30 years of horticulture experience and has written over 20 garhave filled in these areas. Till two dening books, including Can't Miss Small Space Gardening and The Lawn Guide - Midwest Series. She hosts the soil. Sow seed, rake and mulch or lay nationally syndicated Melinda's Garden Moment segments, is a columnist and contributing editor for Birds & Blooms magazine and has a column in Gardening How-to magazine. Myers has a master's degree in horticulture, is a certified arborist and was a horticulture inneeded. Or rent a slit seeder or hire a structor with tenure. Her web site is

Fertilize new, existing and stressed

professional with this type of equip- www.melindamyers.com

Home & Garden • The Clinton Chronicle April 24, 2013 Home & Garden • The Clinton Chronicle April 24, 2013 14

# Roof colors are being held hostage

ica, one in four homeowners\* is re- make color changes. However, if stricted from updating the exterior they're 100 percent restricted from colors on their homes by rules imposed by their local homeowners association.

scapes' Homeowners Exterior Preferences Study, 26 percent of homeowners, whose home exterior color is not their dream color and says there is something that prevents them from changing it, indicate they are stopped from adding their dream color to their house exterior by covenants imposed by their homeowner's organization.

"Basically, colors are being held hostage by local communities in an effort to create conformity rather than individuality," says Kate Smith, chief color maven and president of Sensational Color.

"While cost was also identified as a major factor in preventing people from updating their homes with their ideal colors, that's less of a concern to me. Generally, people can save up to make owner's personal style.

making these changes by their local homeowner's association, then they may never have the chance to create a According to the 2011 DaVinci Roof- home exterior that they truly love."

**Home Exterior Palette** 

The same nationwide consumer study, conducted online by Harris Interactive(c), also shows that when house hunting or designing their own home, the most attention-grabbing exterior feature was the style of the home, followed by how the home looked on the property. One in five homeowners mentioned the fact that they were pleased to be able to have some input into the design of their home's exterior during the house hunting or design process.

"A house's exterior is an open palette for homeowners," says Smith. "There's a growing trend of looking at the house from the 'top down' to add color and accents that personalize the home to more fully reflect the home-

of colors sets the stage for the entire terpiece gallery showcasing different home. People then look at their siding, windows, doors and trim to create an eye-catching exterior that they feel a connection with. When the ability to add your favorite colors on the home's exterior is hampered by local homeowner restrictions, then people may accept and even 'like' their home's exterior but I believe they'll never truly

embrace the home.

Smith has partnered with DaVinci Roofscapes(r) to offer the free "FRESH Home Exterior Colors" guide http://davinciroofscapes.com/color- makes its products in America and is a studio.php. The easy-to-read 30-page downloadable guide helps homeowners choose color palettes that that complement the exterior of the home and the main features of the house. The DaVinci Color Studio also offers an interactive an interactive advice

component with a Smith, the ability to

create custom roof blends using any of

To help homeowners understand

more about exterior color selections.

home styles and exteriors.

For more details on color selection for the home from Kate Smith, visit the Sensational Color website at www.sensationalcolor.com.

DaVinci Roofscapes has manufactured award-winning polymer slate and shake roofing since 1999. The roofing tiles are virtually maintenance free and far more cost effective than the natural product. DaVinci leads the industry in tile thickness, the tile width variety and the greatest selection of subtle earth-toned colors. Company products have a 50-year warranty and are 100 percent recyclable. DaVinci proudly member of the National Association of Home Builders, the Cool Roof Rating Council and the U.S. Green Building Council. For additional information call 1-800-328-4624 or visit www.davinciroofscapes.com.

#### Get your deck ready for the season

(StatePoint) Before family and friends take to your deck or patio for barbecues, parties and other seasonal fun, you need to make sure it's safe and in good shape.

While the outdoors can be terrific for fun and relaxation, the elements can wreak havoc on decks, causing old or unprotected wood to warp, crack and grow mold or mildew. And age, moisture and wind can cause railings, flooring or steps to loosen.

It's time to inspect your deck or patio and get it in shape.

Safety First

Inspect your deck, patio or porch for split or rotting wood, loose railings or handrails, and damaged support beams and planking. Repair any structural damage. Replace or hammer in nails or tighten loose screws, bolts and spindles. You'll also want to check outdoor benches, chairs, tables and planters to make sure they are stable.

Apply Protection

The wood on your deck has many small pores that can fill with water and dirt, causing warping, discoloration and splintering. Mold and mildew also can break down structural integrity. First.



Make sure your deck is safe, clean and looking good.

give your deck a facelift by cleaning it with a suitable deck cleaner. Then protect it with a high-quality stain.

Beware Of Grills

Everything you put on your deck can affect it. Your grill can drip grease, staining or eroding your deck's finish. Position grills carefully, placing a hard rubber mat beneath them. Also be mindful of welcome mats.

#### WHITAKER FLOOR COVERINGS, INC.



Always Expert Installation and Quality Service Vinyl • Laminate Floor • Carpet • Wood • Paint • Wallpaper 2625 Winnsboro Rd, Newberry | (803) 276-2884 | www.whitakerfloorcoverings.com

## Tips to make your residence home sweet home

(ARA) - Are lower real estate values keeping you in your current home - even though you were hoping to upgrade? Or, mavbe you can't bear the thought of boxing up all your belongings to move? You're not alone. More homeowners are staying in their current homes, but remodeling with the idea of improving their quality of life and adding more "live-in value," according to recent research from Consumer Reports.

No matter what your reason for staving put, rest assured: you don't have to move to get the home of your dreams ... just make a few home improvements.

Ooh la la kitchen

Today's kitchens are no longer a place to simply cook and eat. Your kitchen is the "real" living room - for living, working and entertaining - and the ideal room to improve for added enjoyment.

One project to improve your home and "live-in value" is installing a multilevel kitchen island. Not only does this provide an extra work area, but also an informal place for entertaining guests. Central island cooktops and sinks are another op-

tion, keeping cooking and clean-up areas within easy reach.

Tving the overall look of the kitchen together will also help to make a style statement you can live with for years to come. Upgrading to stainless steel appliances is a common choice, especially with the latest technologies - such as built-in flat screen televisions or computers on refrigerators - all with a beautiful high-end fin-

Fashionable faucets

Just think of how much time you spend at the sink, from rinsing fruits and vegetables to filling pots and washing hands and dishes. So why not update this kitchen focal point with a new functional and fashionable faucet? High-arc models with pullout spouts are the most ideal since they allow ample room to fill or clean large pots and pans. Models with multifunction sprays are helpful when washing delicate

Once you've found a model with these useful features, don't forget about style. Designer finishes, such as stainless steel will give your kitchen a professional look.

And, for a designer look that maintains the beauty and brilliance of the faucet's finish in between cleanings, try Moen's Renzo pullout kitchen faucet with Spot Resist Stainless finish. This unique finish does just what it says - resists fingerprints and water spots. Moen's Renzo kitchen faucet is available at Lowe's.

Storage space explosion

No matter the square footage of your home, accumulating belongings over the years contributes to a lack of storage space. Try to solve this issue by first purging items that you haven't used within the past six months. Next, you can organize vour necessities with a variety of storage systems - from drawer organizers to storage bins. And, if it seems like a task that you can't handle on your own, hire a company that specializes in organization, such as Closet World, to create a customdesigned solution.

Spa-tacular and sensible baths

Today's baths have evolved from a task-oriented room to become a private spa. Luckily it's simple to turn your bath into a private sanctuary. To start, update

your current showerhead with a more luxurious and functional design. If you prefer a powerful, full-body spray, perhaps you'd like a rainshower showerhead. Or, if you like options, try a multi-function version that allows you to switch from a relaxing wide spray to an invigorating concentrated spray - or somewhere in the middle. You can find a variety of designs and finishes at your local home improvement store, such as Lowe's.

And, as in the kitchen, the faucet is a focal point in the small space. Update your current faucet with a new designer style and finish ... and with water-saving benefits. Faucets account for approximately 15 percent of indoor household water use - more than 1 trillion gallons across the U.S. each year - so once you've found the perfect look, be sure that vou choose one that is certified to meet WaterSense criteria.

With these few home improvements you can start recouping your "live-in value" and make your current residence a home sweet home


# McCullough TREE SERVICE

...the equipment and experience to get the job done

- Tree Trimming and Removal
- Stump Grinding
- Lot Clearing
- Lawn Care
- Bobcat Work
- Storm Damage
- Firewood

Will McCullough

Call (864) 684-4899 today!





2442 Hwy. 72 221 E Greenwood, SC

864-953-2220 Toll free: 1-877-817-8826 www.metalgarageinc.com Monday-Friday 8am to 5pm, Saturday 10am to 2pm

#### 5% off any building over \$1,000 before taxes







• HEAVY-DUTY FABRICATED STEEL DECKS • MORE DURABLE • KAWASAKI FR PREMIUM ENGINES • 3 YR WARRANTY FABRICATED HEAVY-DUTY STEEL FRAME • BEST IN CATEGORY • SMOOTHTRAK™ STEERING • PATENTED AUTOMATIC PARK • BRAKE SYSTEM, BUILT INTO LEVERS • HEAVY DUTY FRONT CASTER FORKS WITH INDUSTRIAL STEEL BALL BEARINGS • 18" DRIVE TIRES • 11" FRONT CASTER TIRES • 3 GAL. FUEL CAPACITY • 6 MPH

INTRODUCING THE ALL-NEW REDUCING

12



#### **King's Outdoor Power Equipment**

28825 HIGHWAY 76 EAST, CLINTON (864) 833-1979 kingsoutdoor@bellsouth.net



- BARNS
- STORAGE BUILDINGS
- LEAN-TO'S & more

#### FREE ESTIMATES REE INSTALLATION

We sell 13 different colors of sheet metal

Galvanized Tubing

TAKE A TEST DRIVE AND EXPERIENCE WHY CUB CADET IS THE SMARTEST CHOICE

#### **Wynn Enterprises, LLC**

2604 Stagecoach Road, Laurens, SC 29360 (864) 683-4446



turn capability with steering wheel control for superior handling on any terrain, including hills.

decks deliver the flawless

22 HP\* - 25 HP\* Cub Cadet®



FREE JOYRIDES.

#### SERIES 1000

- Premium features only available a your dealer including: 18 HP† – 23 HP† Cub Cadet professional-grade Kawasaki\* engine; Tuff Torq\* hydrostatic transmission for power and performance; durable front bump omfortable, high-back seat.
- Enjoy the flawless Cub Cadet ature Cut" from 42" - 50 eavy duty mowing decks.



ero-turn riders and lawn tractor

Expert service and advice

Don't miss out on this

#### Only-in-class Electronic Power

- Steering and ultra-tight turning radius make mowing a breeze.

   50" or 54" heavy duty mowing decks deliver the flawless Cub Cadet Signature Cut."
- Fully welded steel frame backed

#### SMART FACTORY FINANCING AVAILABLE.

- Subject to credit approval on a Cub Cadet credit card account. Not all customers qualify. Additional terms may apply

# Create the kitchen and bath of your dreams

We proudly offer the finest in cultured marble products, from luxurious tubs and custom showers to fireplace surrounds and elegant vanity tops.

We also offer a wide range of kitchen countertops including Natural Granite, Natural Marble, CaesarStone Quartz, Zodiag Quartz, Staron Solid Surface and Corian Solid Surface. Come and see our wide array of in-stock granite slabs!

We provide an in-house consultant to assist you and your customers in creating the bath and kitchen of their dreams!

Southern Cultured Marble, Inc. is a family owned business operating in Ware Shoals, SC since 1989. We pride ourselves in providing the highest level of customer satisfaction quality, and service.

# **SOUTHERN**

Cultured Marble, Inc.

1 Industrial Park Way, Ware Shoals

864.456.2319

Home & Garden • The Clinton Chronicle April 24, 2013

www.southernculturedmarble.com





Granite is scratch, stain, and heat resistant. Update your kitchen today



Come and visit our showroom in Ware Shoals or call to speak with a sales representative for your area! We look forward to hearing from you!

# The Clinton Presbyterian Community











10



# Everything you need for Happy, Healthy Retirement Living

A full service continuing care retirement community

Life is worth living at the Clinton Presbyterian Community! A place where people become friends and friends become family.

- Gain energy and enjoy life
- Delight in the company of friendly people
- Take exciting trips and excursions
- Stay sharp with stimulating programs and entertainment
- Set your health goals through our wellness program
- Indulge in delicious food and select from a menu of choices

Call 939-0590 today to schedule your dine and discovery visit!



801 Musgrove Street, Clinton, SC 29325 www.preshomesc.org

ClintonMarketing@preshomesc.org





864-833-7337

www.hannaheatingandac.com info@hannaheatingandac.com 307 Jacobs Highway, Clinton, SC 29325

RELIABLE DOESN'T JUST HAPPEN. IT'S PROVEN. OVER AND OVER AND OVER.



**0% APR** FOR **60 MONTHS!\***WITH EQUAL MONTHLY PAYMENTS



on qualifying high efficiency Trane systems now until May 31, 2013. Call us today!





# WITH A HONEYWELL GENERATOR, THE AVERAGE POWER OUTAGE LASTS A MERE 15 SECONDS.

Trust a Honeywell automatic backup generator to protect what matters most during a power outage, whether you're home or away.



It fuels automatically.
It starts and stops automatically.



\*See your independent Trane dealer for complete program eligibility, dates, details and restrictions. Special financing offers OR instant rebate from \$100 up to \$1,250 valid on qualifying systems only. All sales must be to homeowners in the US. Void where prohibited. The Home Projects® Visa® card is issued by Wells Fargo Financial National Bank. Special terms apply to qualifying purchases charged with approved credit at participating merchants. The special terms APR will continue to apply until all qualifying purchases are paid in full. Reduced Rate APR: Monthly payments of at least 1.75% of the purchase balance are required during the special terms period. 0% APR: The minimum monthly payment will be the amount that will pay for the purchase in full in equal payments during the special terms period. For newly opened accounts, the regular APR is 27.99%. The APR will vary with the market based on the U.S. Prime Rate. The regular APR is given as of 1/1/2013. If you are charged interest in any billing cycle, the minimum interest charge will be \$1. The regular APR will apply to certain fees such as a late payment fee or if you use the card for other transactions. If you use the card for other transactions. Use the cash advance fee is 5.0% of the amount of the cash advance, but not less than \$10.